

### **Product Data Sheet**

### hsa-mir-199b RT-PCR Primer Set

Catalog # Source Reactivity Applications

CPK3139 Synthetic H RT-PCR, Real-time RT-PCR

**Description** Stem-loop RT primer and PCR primer set to detect mature miRNA hsa-mir-199b

expression.

Form Lyophilized powder

PCR Method 2-Step qRT-PCR

**Detection Range** Seven orders of magnitude

Sensitivity 10 copies of a standard mimics and as little as 25 pg of total RNA

Sample Types miRNA, Total RNA

Platform ABI 7500 System/ViiA™ 7 System/StepOne™/StepOnePlus™/7900HT System; BioRad

IQ5.0/CFX Connect; Stratagen MX3000p/4000p; Roche LightCycler 480

Directions for Use RT primer (1 nmol): Add 100 ul RNase-free H<sub>2</sub>O to 10 uM RT primer dilution.

PCR primer set (2 nmol): Add 200 ul RNase-free H<sub>2</sub>O to 10 uM primer set dilution.

**Application** The miRNAs RT-PCR primer set contains a stem-loop RT primer and a pair of specific

PCR primer set. Combined with the custom's RT and PCR reagent, it provides a

sensitive and specific method of real-time PCR for quantificating of miRNAs from

total RNA samples. It is Ideal for validating microRNA expression profiling data and

high-throughput applications. Trait lies in even highly homogized miRNAs can be

accurately dicriminated ensurenced by stemloop RT primer and high specific

miRNAs primer set.

Storage/Stability -20 °C for 2 years

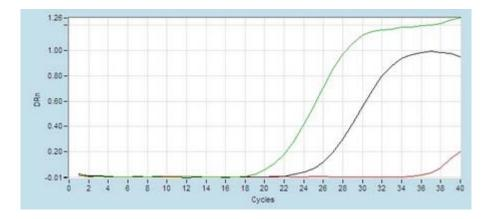
Application key: E- ELISA, WB- Western blot, IH- Immunohistochemistry, IF- Immunofluorescence, FC- Flow cytometry, IC-Immunocytochemistry, IP- Immunoprecipitation, ChIP- Chromatin Immunoprecipitation, EMSA- Electrophoretic Mobility Shift Assay, BL- Blocking, SE- Sandwich ELISA, CBE- Cell-based ELISA, RNAi- RNA interference Species reactivity key: H- Human, M- Mouse, R- Rat, B- Bovine, C- Chicken, D- Dog, G- Goat, Mk- Monkey, P- Pig, Rb-Rabbit, S- Sheep, Z- Zebrafish

#### **COHESION BIOSCIENCES LIMITED**

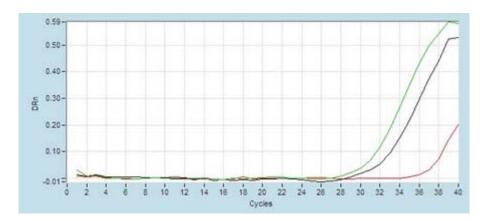


# **Product Data Sheet**

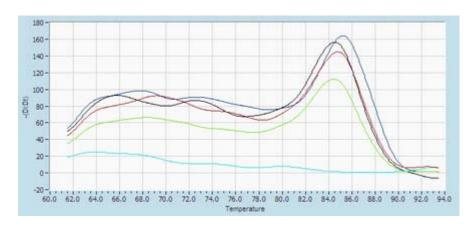
#### **Validated Data**



Synthesized standard amplifiction curve (10nM/100pM)



Amplifiction curve in total RNA from cells



Dissociation curve (Note: the minor peak on the left is the negative control)

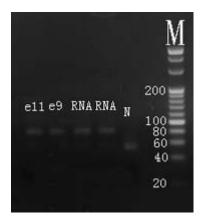
Application key: E- ELISA, WB- Western blot, IH- Immunohistochemistry, IF- Immunofluorescence, FC- Flow cytometry, IC- Immunocytochemistry, IP- Immunoprecipitation, ChIP- Chromatin Immunoprecipitation, EMSA- Electrophoretic Mobility Shift Assay, BL- Blocking, SE- Sandwich ELISA, CBE- Cell-based ELISA, RNAi- RNA interference Species reactivity key: H- Human, M- Mouse, R- Rat, B- Bovine, C- Chicken, D- Dog, G- Goat, Mk- Monkey, P- Pig, Rb-Rabbit, S- Sheep, Z- Zebrafish

#### **COHESION BIOSCIENCES LIMITED**





# **Product Data Sheet**



Electrophoresis Image (20bp marker)

Application key: E- ELISA, WB- Western blot, IH- Immunohistochemistry, IF- Immunofluorescence, FC- Flow cytometry, IC-Immunocytochemistry, IP- Immunoprecipitation, ChIP- Chromatin Immunoprecipitation, EMSA- Electrophoretic Mobility Shift Assay, BL- Blocking, SE- Sandwich ELISA, CBE- Cell-based ELISA, RNAi- RNA interference Species reactivity key: H- Human, M- Mouse, R- Rat, B- Bovine, C- Chicken, D- Dog, G- Goat, Mk- Monkey, P- Pig, Rb-Rabbit, S- Sheep, Z- Zebrafish

#### **COHESION BIOSCIENCES LIMITED**